
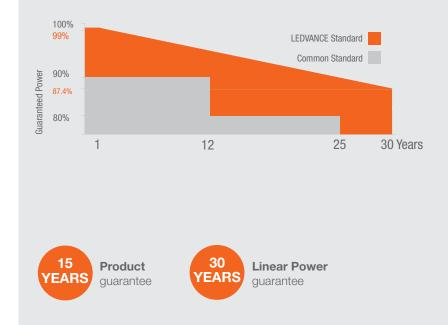
## LEDVANCE.COM





# M470~490N60LB-BF-F7

120 Half-Cut Cells Mono N-TOPCon Bifacial Module Black Frame





**Excellent Cell Efficiency** Super multi Bus Bar technology increases the efficiency of the modules



#### Resistance to power degradation

Resistance to power degradation caused by Potential-Induced Degradation PID effect, thanks to strict quality control in the module production process and other subassemblies



#### Better Weak Illumination Response

Excellent performance in weak light conditions, such as haze, clouds and early morning



#### Adapted to harsh outdoor environments

Resistant to harsh environments such as salt, ammonia, sand, high temperatures and high humidity environments



### Highest production standards

Guarantees of operational reliability and quality module production go far beyond requirements specified in certificates

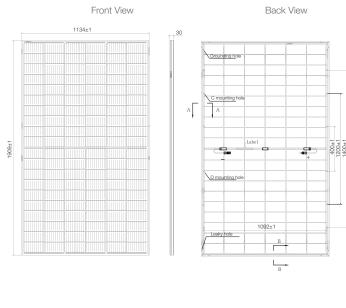


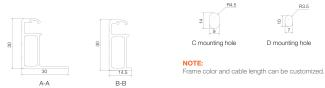
SMBE

IEC 61215: Design suitability and type approval IEC 61730: Safety qualification IEC 61701: Salt mist corrosion testing IEC 62716: Ammonia corrosion testing IEC 60068: Environmental testing: Dust and sand

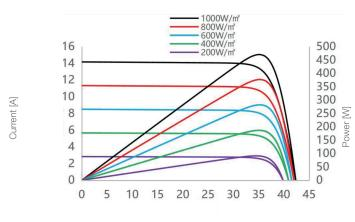
With subsidiaries in more than 50 countries and business activities in over 150 countries, LEDVANCE is committed to supplying reliable and durable PV products to customers to create together a greener planet.

#### Dimensions of PV module (mm)



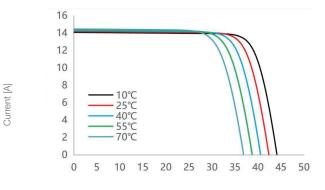


Current-voltage curve of the module by different insolation



Voltage [V]

Current-voltage curve of the PV module by temperature



ELECTRICAL CHARACTERISTIC	STC <sup>1)</sup>				
Module	M470N60 LB-BF	M475N60 LB-BF	M480N60 LB-BF	M485N60 LB-BF	M490N60 LB-BF
Nominal power Watt P <sub>max</sub> (Wp)	470	475	480	485	490
Maximum power voltage V <sub>mpp</sub> (V)	35.03	35.19	35.35	35.51	35.67
Maximum power current $I_{mpp}(A)$	13.42	13.50	13.58	13.66	13.74
Open circut voltage Voc (V)	42.35	42.51	42.68	42.85	43.02
Short circut current $I_{\rm sc}(A)$	14.16	14.24	14.32	14.40	14.48
Module efficiency n(%)	21.71	21.94	22.17	22.40	22.63
Measuring tolerance: ±3%					
Bifacial Output-Rearside Power Ga	in (470W)				
Power Gain	5%	10%	15%	20%	25%
Maximum Power (Pmax)[W]	494	517	541	564	588
Open-Circuit Voltage (Voc)[V]	42.36	43.38	44.40	44.42	44.44
Maximum Power Voltage (Vmp)[V]	35.34	35.34	35.34	35.35	35.35
Short-Circuit Current (lsc)[A]	14.60	15.15	15.68	16.25	16.80
Maximum Power Current (Imp) [A]	13.98	14.63	15.31	15.96	16.64
	1				
ELECTRICAL CHARACTERISTIC					
Power Level	560	565	570	575	580
Maximum nower P (Wn)	353	357	361	365	369

Power Level	560	565	570	575	580
Maximum power P <sub>max</sub> (Wp)	353	357	361	365	369
Maximum power voltage $V_{mpp}(V)$	40.25	40.41	40.57	40.73	40.89
Maximum power current I <sub>mpp</sub> (A)	32.93	33.10	33.28	33.46	33.64
Open circuit voltage V <sub>oc</sub> (V)	11.42	11.49	11.55	11.62	11.69
Short circuit current $I_{\rm sc}\left(A\right)$	10.73	10.79	10.85	10.91	10.97

Measuring tolerance: ±3%

WORKING CONDITIONS		
Maximum system voltage	1500 V DC	
Operating temperature	-40°C~+85°C	
Operating humidity	5~85%	
Maximum series fuse	30 A	
Front/Rear side load	5400 pa / 2400 pa	

MECHANICAL DATA	
Solar cells	Mono N-type
Number of cells	120 (6x20) pcs
Size of cells	182 x 91 mm
Module dimension	1909 x 1134 x 30 mm
Frame color	BF – Black
Weight	25.5±1 kg
Glass	Front glass, 2.0mm coated semi-tempered glass
ulass	Back Glass, 2.0mm glazed semi-tempered glass
Type of frame	Anodized aluminum alloy
Junction box	IP68, 3 diodes
Cables	4 mm <sup>2</sup> , 300 mm or 1200 mm
Connectors	Stäubli MC4 EV0 2

TEMPERATURE RATINGS	
NMOT	45±2 °C
Temperature coefficient of P <sub>max</sub>	-0.290% / °C
Temperature coefficient of $V_{\mbox{\tiny oc}}$	-0.260% / °C
Temperature coefficient of $I_{sc}$	0.045% / °C

#### PACKAGING CONFIGURATION

Piece / Box	36
Size of packing	1954 x 1130 x 1270 mm
Weight of packing	1005 kg
Piece / Container (40'HC)	864

#### FOOTNOTES:

StC (Standard Test Conditions): 1000W/m<sup>2</sup> solar irradiance, cell temperature 25°C, AM 1.5G
 NMOT (nominal cell operating temperature): insolation 800W/m<sup>2</sup>, ambient temperature 20°C, AM 1.5G, wind speed 1m/s

CAUTION:
Do not connect two or more strings of modules to one fuse.
The electrical data in this product sheet does not refer to a single module and is not part of the offer, it is used to compare different types of modules only.
Due to continuous technical innovation, development and product improvement, technical data contained in this product sheet is subject to change at any time without notice and may not be the basis for any damage claims.