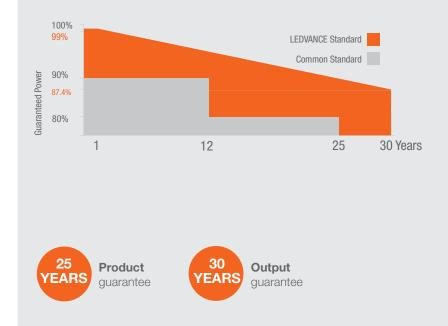
LEDVANCE.COM



M435~440N48RB-BB-F7

96 CELLS HALF-CUT Monocrystalline N-TOPCon PV Module Full Black





Excellent Cell Efficiency Super multi Bus Bar technology increases the efficiency of the modules



Resistance to power degradation

Resistance to power degradation caused by Potential-Induced Degradation PID effect, thanks to strict quality control in the module production process and other subassemblies



Better Weak Illumination Response

More power output in weak light conditions, such as haze, clouds and early morning



Adapted to harsh outdoor environments

Resistant to harsh environments such as salt, ammonia, sand, high temperatures and high humidity environments



Highest production standards


Guarantees of operational reliability and quality module implementations go far beyond requirements specified in certificates



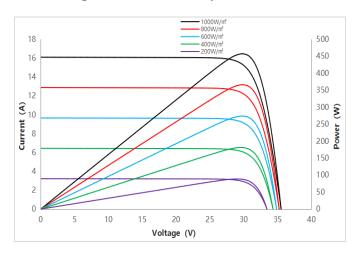
IEC 61215: Design suitability and type approval IEC 61730: Safety qualification IEC 61701: Salt mist corrosion testing IEC 62716: Ammonia corrosion testing IEC 60068: Environmental testing: Dust and sand

With subsidiaries in more than 50 countries and business activities in over 150 countries, LEDVANCE is committed to supplying reliable and durable PV products to customers to create together a greener planet.

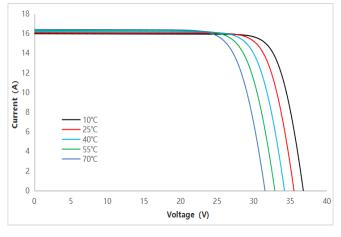
Dimensions of PV module (mm)



Current-voltage curve of the module by different insolation



Current-voltage curve of the PV module by temperature



ELECTRICAL CHARACTERISTIC STC		
Power Level	435	440
Nominal power Watt P _{max} (Wp)	435	440
Maximum power voltage V _{mpp} (V)	29.55	29.73
Maximum power current I _{mpp} (A)	14.73	14.81
Open circut voltage V _{oc} (V)	34.66	34.84
Short circut current I _{sc} (A)	15.89	15.94
Module efficiency n(%)	21.77	22.02

Measuring tolerance: ±3%

ELECTRICAL CHARACTERISTIC NMOT ²⁾			
Power Level	435	440	
Maximum power P _{max} (Wp)	327	331	
Maximum power voltage V _{mpp} (V)	27.50	27.70	
Maximum power current I _{mpp} (A)	11.90	12.00	
Open circuit voltage V _{oc} (V)	32.80	33.00	
Short circuit current $I_{\rm sc}\left(A\right)$	12.90	12.90	

Measuring tolerance: ±3%

WORKING CONDITIONS	
Maximum system voltage	1500 V DC
Operating temperature	-40°C~+85°C
Operating humidity	5~85%
Maximum series fuse	30 A
Front/Rear side load	5400 pa / 2400 pa

MECHANICAL DATA	
Solar cells	Mono N-TOPCon
Number of cells	96 (6x16) pcs
Size of cells	182 x 105 mm
Module dimension	1762 x 1134 x 30 mm
Color	BB – Full Black
Weight	24.5±1 kg
01	Front glass, 2.0mm coated semi-tempered glass
Glass	Back Glass, 2.0mm glazed semi-tempered glass
Type of frame	Anodized aluminum alloy
Junction box	IP68, 3 diodes
Cables	4 mm ² , 300 mm or 1200 mm
Connectors	Stäubli MC4 EVO 2

TEMPERATURE RATINGS	
NMOT	45±2 °C
Temperature coefficient of P _{max}	-0.290% / °C
Temperature coefficient of V_{oc}	-0.260% / °C
Temperature coefficient of I_{sc}	0.045% / °C

PACKAGING CONFIGURATION	
Piece / Box	36
Size of packing	1808 x 1130 x 1270 mm
Weight of packing	930 kg
Piece / Container (40'HC)	936

FOOTNOTES:

StC (Standard Test Conditions): 1000W/m² solar irradiance, cell temperature 25°C, AM 1.5G
NMOT (nominal cell operating temperature): insolation 800W/m², ambient temperature 20°C, AM 1.5G, wind speed 1m/s

CAUTION:

CAUTION: - Do not connect two or more strings of modules to one fuse. - The electrical data in this product sheet does not refer to a single module and is not part of the offer, it is used to compare different types of modules only. - Due to continuous technical innovation, development and product improvement, technical data contained in this product sheet is subject to change at any time without notice and may not be the basis for any damage claims.

